

wieland SAP Ariba @ Wieland – How to register in Ariba



Registration Invitation

STEPS

- 1. You will receive an email for the registration with the following subject.
- 2. Click on the link **Click Here** to get forwarded to the registration page.



The person who receives the registration link is the one who must register. Please do not forward the mail. Please contact the sender of the mail so the buyer can send a new link to the new recipient.



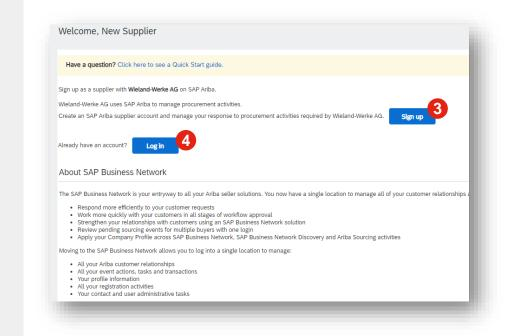
Registration Invitation

STEPS

- 3. To create a new Ariba Network Account click on Sign up.
- 4. Click on **Log in** if you already have an Ariba account and enter your already existing account data which you are using in your current credentials.



Please note: Ariba doesn't support more than one supplier company number linked in one Username. Please create a new account if you need to register another one linked to Wieland.



Registration – Ariba Network



STEPS

- Check if your company information is already pre-filled correctly and do changes if necessary.
- 2. Use your Email Address as your Username if you want to. Username needs to have the format of an Email address but doesn't need to be a correct one.



The Password must contain minimum eight characters including upper- and lower-case letters, numeric digits and special characters.

create an SMP Milba Supplier	account, then complete que	stionnaires required by Wiela	and-Werke AG.	
mpany information				0
1				•
			* Indicate	s a required field
Company Name:*				
Country/Region:*			If your company has more than one office address. You can enter more a	
Address: * Test			your shipping address, billing address later in your company profile.	
	Line 2			
Postal Code:*	89079			
City: *	Ulm			
7	Name:* Email:*	New test.ariba@wieland.com	Supplier	SAP Business Network Privacy Statement
	Username:*	Use my email as my userr	ame	Must be in email format(e.g john@newco.com)
	Username: * Password: *			Passwords must contain a minimum of eight
	Passworu.	Enter Password		characters including upper and lower case letters, numeric digits, and special characters.
		Repeat Password		
	Language:	Repeat Password English	~	The language used when Ariba sends you configurable notifications. This is different than your web b

Registration – Ariba Network



STEPS

- **3.** If there are existing accounts of your company or potential duplicates on the network, you can check them here and skip them if necessary.
- 4. Provide the **Product and Service Categories** and **Ship-to or Service Locations** by clicking on **Browse** to search for the products and locations. Click on **+** to add those.
- 5. Accept the Terms of Use and the SAP Privacy Statement.
- 6. Click Create account and continue.

Ontional			
ax ID: Optional		Enter your Company Tax ID	number.
at ID: Ontional		Enter your company's five t	o twelve-digit value added
Potential existing ac	counts		
We have noticed that th	ere may already be an SAP Busin ou create a new account.	ess Network account registered	
ms of Use			3
s Networ		Review accounts	Skip review
ity settings		ente produce presente terret	
			Create account and continue
Tell us more ab	out your business		create account and continue
Product and Service	Categories:* Enter Product and Serv	ice Categories	Add -or- Browse
	Information technology con	isult X	
Ship-to or Servic	Enter Chin to or Conjec	Lesation	Add -or- Browse
Ship-to or Servic	Ce Locations:* Enter Ship-to or Service	Location	Add -or- Browse
	Germany X		
	Tax ID: Optional		Enter your Company Tax ID number.
	Vat ID: Optional		Enter your company's five to twelve-digit value added tax identification number. Do not enter dashes.
DU	NS Number: Optional		Enter the nine-digit number issued by Dun & Bradstreet.
5 I have read and agree t			and the public based on my role within the SAP Business Network
and the applicable prof	le visibility settings. Please see the SAP Busine	ess Network Privacy Statement to learn how	we process personal data.
			6 Create account ar
			Create account ar

Registration – Ariba Network



STEPS

- After the account creation on the Ariba Network you will receive an Email from the Ariba Commerce Cloud to confirm your Account, the user data and your Ariba Network ID.
- 2. You will automatically get forwarded to the Ariba **Proposals and Questionnaires** dashboard.

Δ (merce Cloud <or ba@wieland.com</or 	rdersender-prod@ansmtp	ariba.com>	
			ier, um sie im Webbrowser anzuzeige Outlook den automatischen Download	
CAUTION: This email ori	ginated from <u>outside</u>	of the organization Wieland. Do n	ot click links or open attachments u	nless you recc
Klicken Sie hier mit der rechten Maustas und halten Sie hier gedrückt, um Bilder	ite, oder tippen r herunterzulade			
Welcome to the Ar				
Your registration pro	cess on the Ariba	Commerce Cloud for Supplier	XYZ is now complete.	
		AN11189555899		
		AN11189555899 <u>test.ariba@wieland-one.</u>	com	
Your organiza	Your username:	test.ariba@wieland-one.o	_	
Your organiza	Your username:	test.ariba@wieland-one.o	com bur username and password in ∰ Company Settings ▼ New 6	Supplier + Feedback Help + Messe
Your organiza As the account admin a secure place. Do r	Your username: nistrator for this ad	test.ariba@wieland-one.o	our username and password in	Suppler + Feedback Help + Messe Desktop File Syn
Your organiza As the account admin a secure place. Do r	Your username: nistrator for this ac Ariba Sourcir	test.ariba@wieland-one.o	Dur username and password in ∰ Company Settings → New 8	
Your organiza As the account admin a secure place. Do r	Your username: nistrator for this ac Ariba Sourcin Go back to Weland Dashbaard Console Event Messages Event Details	test.ariba@wieland-one.t ccount, make sure to keep yo ng	Dur username and password in ∰ Company Settings → New 8	Desktop File Syn
Your organiza As the account admin a secure place. Do r	Your username: nistrator for this ac Ariba Sourcin Go beck to Weland Dealboard Console Evert Messages	test.ariba@wieland-one.c	Dur username and password in ∰ Company Settings → New 8	Desktop File Syn Time remaining 364 days 23:3
Your organiza As the account admin a secure place. Do r	Your username: nistrator for this au Ariba Sourcin Go beck to Wetland Dashbaerd Console Event Messages Event Details Response History	test.ariba@wieland-one.or ccount, make sure to keep yo ng Doc1687808760 - Supplier All Content	Dur username and password in ∰ Company Settings → New 8	Desktop File Syn Time remaining 364 days 23:3
Your organiza As the account admin a secure place. Do r	Your username: nistrator for this at Ariba Sourcin Go bet: Wellend Databand Console Event Dessis Response History Response Ham	test.ariba@wieland-one.d ccount, make sure to keep yo g Doc1687808760 - Supplier All Content Name 1 1 rand argen with the wisched Suppler Content 0 0	Pur username and password in Company Settings • New C Registration Questionnaire	Desktop File Syn Time remaining 364 days 23:3
Your organiza As the account admin a secure place. Do r	Your username: nistrator for this at Ariba Sourcin Go back to Welend Dashbard Console Event Mesages Event Details Response History Response History • Event Contents	test.ariba@wieland-one.x account, make sure to keep yo ng Doc1687808760 - Supplier All Content Name I 1. read and spee with the stated sopier Code of Weisners V	Pur username and password in Company Settings • New C Registration Questionnaire	Desktop File Syn Time remaining 364 days 23:3

STEPS

- 1. You will automatically get forwarded to the Ariba **Proposals and Questionnaires** dashboard.
- 2. Please fill in all the data in the questionnaire.



If you have only one questionnaire to fill in, it will be opened directly automatically.

If you have several questionnaires on your dashboard, please start with the Supplier Registration questionnaire by clicking on **Complete Supplier Registration**.

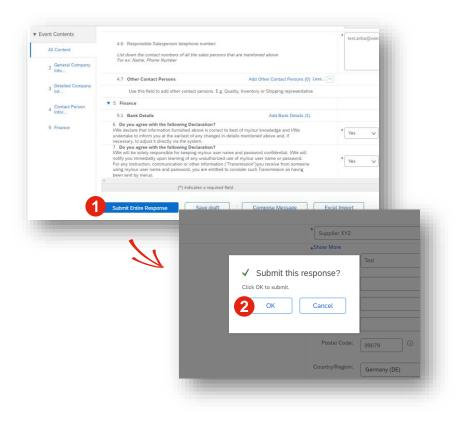
back to Wieland Dashboard			Desktop File Sync
Console	Doc1687808760 - Supplier F	Registration Questionnaire	G Time remaining 364 days 23:30:09
vent Messages vent Details lesponse History	All Content		 ×
esponse Team	Name †		
r Event Contents	1 I read and agree with the attached Supplier Code of Wieland: ■ References ✓	* Unspecified ~ 2	Î
All Content	2 General Company Information		
2 General Company	2.1 Full Legal Name:	* Supplier XYZ	
² Info		*Show More	
3 Detailed Company Inf		Street: Test	(i) House Nur

STEPS

- 1. Please click on **Submit Entire Response**.
- 2. Click on **OK** to submit.

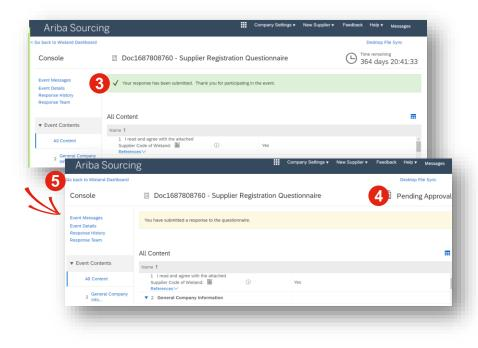


As an **existing Wieland supplier**, your data is already pre-filled with your current Wieland Masterdata Information. Please check this information and **update** it, if necessary.



STEPS

- **3.** After submit the questionnaire, a confirmation message will show up.
- 4. The status of the questionnaire will now change to **Pending Approval**. You will receive an Email from Wieland as soon as the questionnaire is approved.
- 5. Click on Go back to Wieland Dashboard.



STEPS

6. Check on your **Dashboard** if there are more **Questionnaires** you must fill in. If yes, click on the Questionnaire, fill in the data and click on submit like you did it in the Supplier Registration Questionnaire.

You want to check or update your data?



After the questionnaires are done, you can **click** on the questionnaire to see the data and/or click on **revise your response** to edit your answers.

Welcome to the	Ariba Spend Managem	ent site. Ariba will be the	gateway for suppliers to interface	with Wieland on quality, service, a
Events				
Title	ID	End Time 🕴		Event Type
				No items
Registration C	Questionnaires			
Title			ID	End Time ↓
 Status: Com 	pleted (1)			
Supplier Registrat	tion Questionnaire		Doc1687808760	10/24/2023 2:57 PM
Qualification (Questionnaires			
Title	ID	End Time ↓		Commodity
				No items
Questionnaire	es			
Title			ID	End Time ↓
 Status: Ope 	n (4)			
Standards Certific	ates Questionnaire		Doc1688359669	10/23/2024 2:43 PM
Insurance Certific	ates Questionnaire		Doc1688359652	10/23/2024 2:43 PM
Supplier Guidelin	e_V2.1	•	Doc1688359636	10/23/2024 2:43 PM
Audit Questionnai	ire		Doc1688359619	10/23/2024 2:43 PM
Certificates				
Certificate Info		Effective	Expiration	Attachment